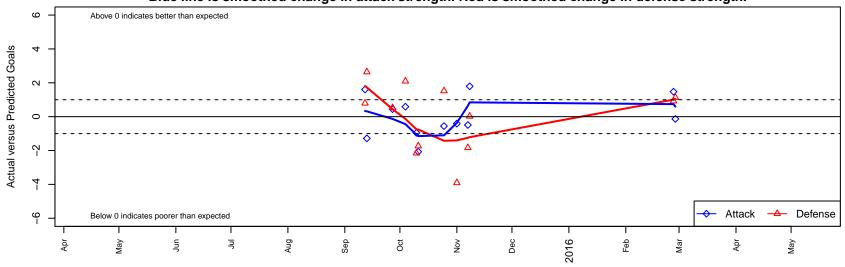
Colorado Rush ECNL G97

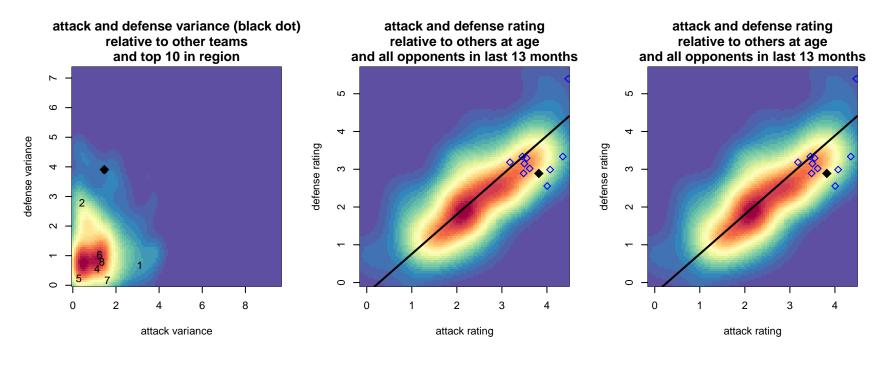
, CO G97 total strength=1768 attack=45.6 defense=17.96 fall league = ECNL U18 alt names used: Colorado Rush ECNL U18 Venues played: 2015 ECNL U18

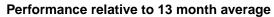
Colorado Rush ECNL G97

Dots are actual minus expected GF (blue circles) and GA (red triangles).

Blue line is smoothed change in attack strength. Red is smoothed change in defense strength.



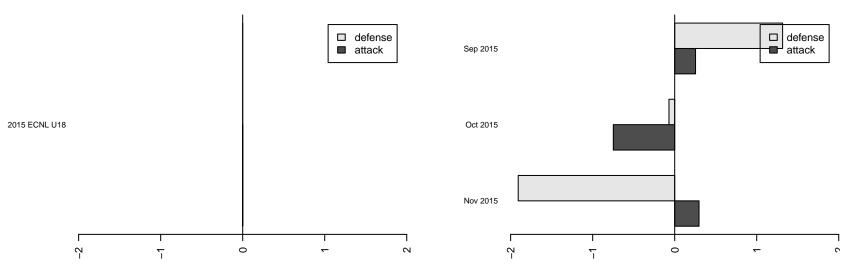


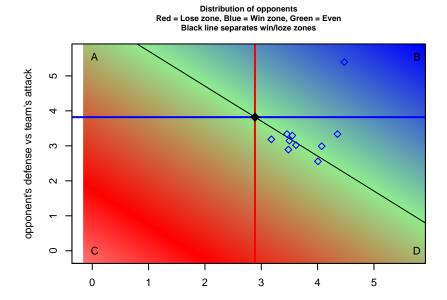


average number of goals per game relative to expected

Performance relative to 13 month average

average number of goals per game relative to expected





opponent's attack vs team's defense olot. A=Neither has attack advantage, B=Opponent has both attack and defense advantage, C=Opponent has both attack and defense disadvantage, D=Both have

date	home		away		venue	pred.home	pred.away
2016-02-28	Colorado Rush ECNL G97	2	FC Portland ECNL G97	2	2015 ECNL U18	2.13	3.13
2016-02-27	Colorado Rush ECNL G97	3	Crossfire OR United ECNL G97	1	2015 ECNL U18	1.52	1.92
2015–11–08	Colorado Rush ECNL G97	5	Utah Avalanche ECNLG97	3	2015 ECNL U18	3.21	3.02
2015–11–07	Colorado Rush ECNL G97	2	FC Nova ECNL G97	4	2015 ECNL U18	2.49	2.16
2015–11–01	Real Colorado ECNL G97	9	Colorado Rush ECNL G97	0	2015 ECNL U18	5.09	0.41
2015–10–25	Colorado Storm ECNL G97	0	Colorado Rush ECNL G97	1	2015 ECNL U18	1.52	1.56
2015-10-11	Pleasanton Rage ECNL G97	4	Colorado Rush ECNL G97	0	2015 ECNL U18	2.27	2.07
2015–10–10	Mustang SC ECNL G97	4	Colorado Rush ECNL G97	1	2015 ECNL U18	1.84	1.96
2015-10-04	Colorado Rush ECNL G97	1	Real Colorado ECNL G97	3	2015 ECNL U18	0.41	5.09
2015-09-27	Colorado Rush ECNL G97	2	Colorado Storm ECNL G97	1	2015 ECNL U18	1.56	1.52
2015-09-13	MVLA ECNL G97	2	Colorado Rush ECNL G97	0	2015 ECNL U18	4.64	1.28
2015-09-12	De Anza Force ECNL G97	1	Colorado Rush ECNL G97	3	2015 ECNL U18	1.79	1.40